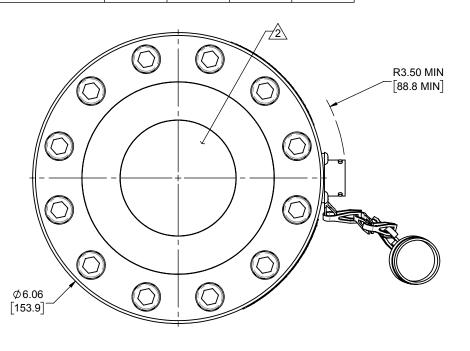
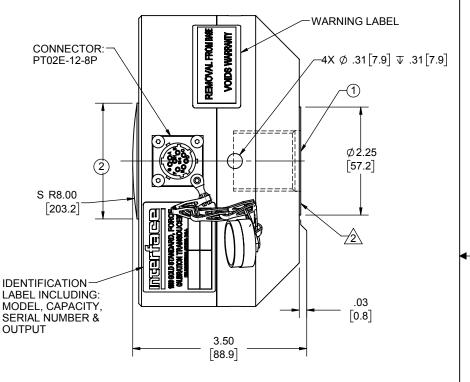
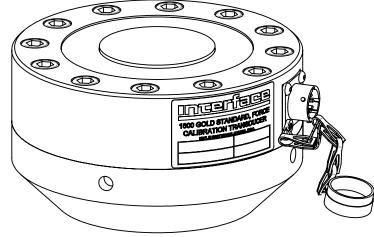
LOAD CELL CHARACTERISTICS									
		US CAP	ACITIES	SI CAPACITIES					
#	CAPACITY	25K (lbf)	50K (lbf)	110 (kN)	225 (kN)				
1	BASE THREAD, DEPTH & COUNTERBORE	1.25-12 UN-3B		M33 X 2-4H ↓ 35.6					
2	HUB SURFACE DIAMETER	2.41	2.65	61.2	67.3				

Interface Inc. claims proprietary rights in the information disclosed hereon. This drawing is furnished in confidence on the express understanding that neither it nor any reproduction thereof will be disclosed to others or used for the purpose of manufacture or procurement of the article or part shown hereon without written permission of Interface Inc. The drawing shall remain the property of Interface Inc. and shall be returned upon request by Interface Inc.

			80049				
	REVISIONS						
REV.	DESCRIPTION	DATE	APPROVED				
Α	INITIAL RELEASE	06/24/98					
В	REDRAWN, UPDATED TO CURRENT STD'S, ADDED S.I. CAPACITY, WARNING LABEL & TEDS NOTE & PINOUT	05/02/16	DLC				
С	ADDED NOTE 2, BASE THREAD DEPTH: "US" 1.40 WAS 1.27, "SI" 35.6 WAS 33.5, CORRECTED BALLON CALLOUTS	8/7/2017	AL				







CONNECTOR PINOUT PIN **FUNCTION FUNCTION W/TEDS** + EXCITATION + EXCITATION В + SIGNAL + SIGNAL С - SIGNAL - SIGNAL D - EXCITATION - EXCITATION - SENSE - SENSE + SENSE + SENSE F RCAL (-SIGNAL) TEDS DATA H IDENT R (+ SIGNAL) **TEDS GROUND** READ DOWNSCALE IN COMPRESSION

DO NOT PAINT.

 MODELS WITH TEDS ID CHIP HAVE A "T" AT THE END OF THE MODEL NUMBER (1621AJH-25K-T).

UNLESS OTHERWISE SPECIFIED DIMENSIONS ARE IN INCHES [mm] TOLERANCES ARE: ANGLES ± 0° 30' XX ± .01 [0.25] .XXX ± .005 [0.13] CREATOR DATE			THE PROPERTY OF THE PROPERTY O				
DESIGNED:							
DETAILED: JEP 06/23/1998 WEIGHT: (APPROX)		SIZE:	- 00000			REV:	
22 (lbs)	$\odot$	SCAI	LE: 1:2			SHEET 1 OF 1	