PM_ Instrumentation

Model A701-2

High-precision Platform Tiltmeter



The model A701-2 Platform mount tiltmeter is our most popular design for high precision tilt measurements. Units come with built in invar leveling legs, for easy installation on any horizontal surface. The A701-2 also includes two switchable gains and two low-pass filter settings. Using an absolute gravity referenced electrolytic sensor, the A701 delivers ultra-high sensitivity to <0.1 μ rad with virtually zero long-term drift. Output is a stable ± 8 DC voltage (± 16 VDC differential). Rugged, reliable, and extremely accurate, the A701-2 is the preferred choice for volcano monitoring, high-precision geotechnical engineering, bridge deflection monitoring, precision metrology, radar platform leveling, and high-accuracy tilt monitoring applications worldwide.



		Model A701-2A (High-gain)	Model A701-2B (Mid-Range)	
Angular High-Gain:		±800 μradians (+/-0.046°)	±0.8°	
Range Low-Gain:		±8000 μradians (±0.46°)	±8.0°	
	High-Gain:	0.1 μradian/mV	0.1°/V	
Scale Factor	Low-Gain::	1 μradian/mV	1°/V	
Non Linearity	High-Gain:	0.2%	0.2%	
Non-Linearity	Low-Gain:	2%	1.5%	
Resolution		0.1 μradians	1.0 μradians	
Repeatability		1 μradians (static)	2 μradians (static)	
Time Constant		Filter on: 7.5 sec; Filter off 0.5 sec	Filter on: 7.5 sec; Filter off 0.4 sec	
Kz Temp Coeffi	cient (deg/C)	±3 μradians/°C (typical)	±0.001°/°C (typical)	
Ks Temp Coeffi	cient (%/°C)	0.05%/°C (typical)		
Output		±8VDC (single ended); ±16VDC (differential)		
Channels		X-tilt, Y-tilt, Temperature		
Output Impedance		270 ohms		
Temperature Output		0.1°C/mV typical (single ended; 0°C = 0mV)		
Power		±11 to ±15 VDC @ +11 and -6mA, 250 mV ripple max, reverse polarity protected		
Environmental		-25 to +70°C operation; -30 to +100°C storage		
Dimensions		6 x 6 x 4 inches (15 x 15 x 10 cm), 3 lb (1.4 kg)		
Materials		Anodized and painted aluminum		
Cable		3m (10 ft) multiconductor cable + overall shield, PVC jacket, connectors included		

Specifications subject to change without notice on account of continued product development

Ordering Code

A701-2

A: High Gain (±0.46°) 2 Gains, 2 Filters B: Mid Range (±8°) 2 Gains, 2 Filters

Accessories

Part No.	Description	
70304	Power/signal cable, 10-conductor	
70304	(specify total length on order)	
62301	Female panel receptacle (mates to	
62301	62302 connector included with tiltmeter)	
62304	Extra female in-line receptacle	
62304	(one included with tiltmeter)	



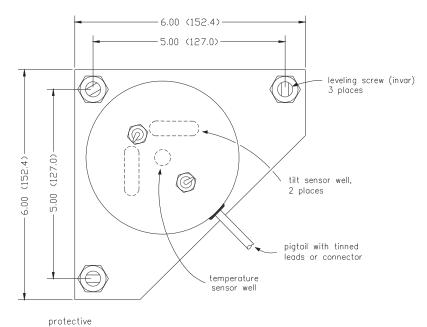
Model A701-2



High-precision Platform Tiltmeter

Dimensions:

Top view



aluminum dome filter gain switch printed circuit board connectors

sensor lead wires grommet locknut

Side view

Wiring/Pin-out:

Wire Color	Function	Bendix Connector	
Red	+12 to +15V Power	Н	
Black	Power Ground	А	
Violet	-12 to -15V Power	В	
Blue	+Y-tilt out	G	
Brown	-Y-tilt out	K	
Gray	-X-tilt out	J	
Green	+X-tilt out	С	
White	Signal ground	E	
Yellow	Temperature out	D	



Model A701-2-4X

IP65 Weatherproof Platform Tiltmeter



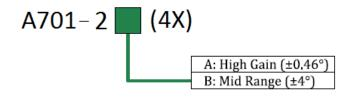
The model A701-2(4X) Weatherproof Platform Tiltmeter is a precision analog tiltmeter with resolution to 1 µradian or better. Units are rated IP65 waterproof for use in wet, humid, and corrosive environments, and easily install on any horizontal surface via three built-in invar leveling legs. Output is a stable ±8 DC voltage (±16 VDC differential), and the powerful internal electronics will drive cables over 1000m. Use this precision tiltmeter for volcano monitoring, geotechnical engineering, structural monitoring, platform leveling, and any application where advanced protection from weather is required.



	A701-2A(4X) (High-gain)	A701-2B(4X) (Mid-Range)	
Angular Range	±8000 μradians (±0.46°)	±4.0	
Scale Factor	1 μradian/mV	0.5°/V	
Resolution	<1 µradian	1 μradian	
Repeatability	2 μradians (static)	2 μradians (static)	
Non-Linearity	1%	2%	
Time Constant	0.15	5 sec	
Kz Temp Coefficient (bias/°C)	±4 μradians/°C (typical)		
Ks Temp Coefficient (%/°C)	0.04%/°C (typical)		
Output	±8VDC (single ended); ±16VDC (differential)		
Channels	X-tilt, Y-tilt, Temperature		
Output Impedance	270 ohms		
Temperature Output	0.1°C/mV typical (single ended; 0°C = 0mV)		
Power ±11 to ±15 VDC @ +11 and -6mA, 250 mV ripple max, reverse polarity pro		NV ripple max, reverse polarity protected	
Environmental	onmental -25 to +70°C operation; -30 to +100°C storage, IP65 (NEMA 4X)		
Dimensions	6 x 6 x 4 inches (15 x 15 x 10 cm), 3 lb (1.4 kg)		
Materials	Anodized and painted aluminum		
Cable	3m (10 ft) multiconductor cable + overall shield, PVC Jacket, connectors included		

Specifications subject to change without notice on account of continued product development

Ordering Code



Accessories

	Part No.	Description
	70304	Power/signal cable, 10-conductor
		(specify total length on order)
	62301	Female panel receptacle (mates to
		62302 connector included with tiltmeter)
	62304	Extra female in-line receptacle
	02304	(one included with tiltmeter)



Model A701-2-4X

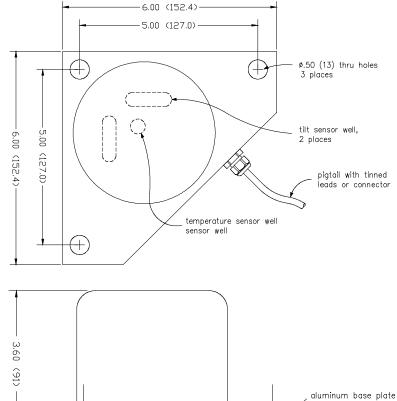


IP65 Weatherproof Platform Tiltmeter

Dimensions:

op view

Side view



Dimensions in inches (mm)

Wiring/Pin-out:

\\\\\\\\\\\\\\\\\\\\\\\\\\\\\\\\\\\\\\	- ··	D 1: 0	
Wire Color	Function	Bendix Connector	
Red	+12 to +15V Power	Н	
Black	Power Ground	А	
Violet	-12 to -15V Power	В	
Blue	+Y-tilt out	G	
Brown	-Y-tilt out	K	
Gray	-X-tilt out	J	
Green	+X-tilt out	С	
White	Signal ground	E	
Yellow	Temperature out	D	

PM_ Instrumentation

Model D701

Digital Platform Tiltmeter

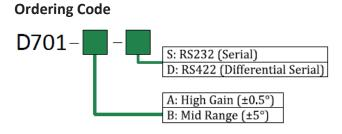


The model D701 Digital Platform Tiltmeter is a high-precision instrument with advanced firmware features. Output is RS232 or RS422 (RS485 full duplex). The D701 also includes invar leveling feet for easy installation on any horizontal surface. Using a high-precision electrolytic sensor element, units deliver up to 1 µradian resolution with virtually zero long-term drift. Programmable firmware controls include sample averaging, auto-zero (tare), baud/output rate, temperature compensation* and more. The D701 also has on-board memory, with storage capacity up to 22,000 samples. Use the D711 for volcano monitoring, geotechnical engineering, structural monitoring, platform leveling, and more.



	D701-A (High-gain)	D701-B (Mid-Range)	
Angular Range	±0.5°	±5.0°	
Resolution	1 μradian	10 μradian	
Repeatability	4 μradians (static)	10 μradians (static)	
Non-Linearity	0.4%	0.1%	
Time Constant	0.15 sec	2 sec	
Kz Temp Coefficient (bias/°C)	±3.5 μradians/°C (typical)		
Ks Temp Coefficient (%/°C)	±0.02%/°C (typical)		
Output	RS232, RS422 (RS485 full duplex)		
Output Format	NMEA XDR, Trimble TCM, Ashtec compatible, Simple (default: X, Y, Temp., S/N)		
Baud Rate	9600 (default), 19200, 28800, 57600, 115200, 230400		
Channels	X-tilt, Y-tilt, Temperature, Serial No.		
Power 7-28 VDC @ 30mA, 250 mV ripple max, reverse pol		e max, reverse polarity protected	
Environmental	-40 to +85 C operati	-40 to +85 C operation and storage; IP65	
Dimensions	s 6 x 6 x 4 inches (15 x 15 x 10 cm), 3 lb (1.4 kg)		
Materials	Anodized and painted aluminum		
Cable	10 ft. (3m) multiconductor cable + overall shield, PVC jacket, connectors included		

Specifications subject to change without notice on account of continued product development



Accessories

Part No.	Description
70304	Power/signal cable, 10-conductor (specify total length on order)
62401	Extra female panel receptacle (one included with tiltmeter)
719-AL	Vertical mounting bracket (L-bracket)
718-AL	Horizontal mounting plate



Model D701

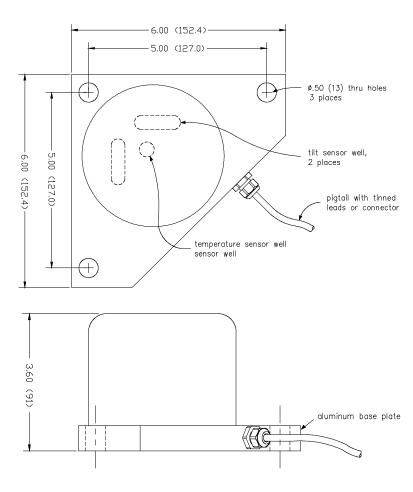
Digital Platform Tiltmeter



Dimensions:

y view

Side view



Dimensions in inches (mm)

Wiring/Pin-out:

Tiltmeter End			Mating Cable (Computer End)	
Wire Color	Function	Connector Pin	DB9 Pin (RS422)	DB9 Pin (RS232)
Red	Power	Н		
Black	Ground	А	1	5
Blue	TX (RS232)	E		2
Green	RX (RS232)	G		3
Orange	TX+ (RS485)	D	4	
Gray	TX- (RS485)	J	5	
Yellow	RX- (RS485)	С	9	
Brown	RX+ (RS485)	В	8	
Drain Wire	Cable Shield	F		