

LCF-196 LCF-196 Biaxial Series Inclinometer



Biaxial Inclinometer is a ±14.5 to ±90 device, with lower ranges available with customization.


The Jewell **LCF 196 Series** is a high accuracy sensor designed for applications where high levels of shock and vibration are present. The LCF 196 is a two-axis tilt sensor in a 22 mm diameter stainless steel package.

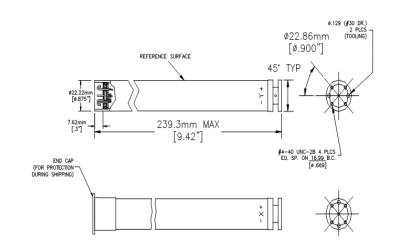
Features & Benefits

- Very low hysteresis
- Excellent turn on repeatability
- High Accuracy Sensor
- 500g Shock Capability
- IP65 Sealed Housing
- Less > 0.02% Non-linearity
- Bias Temp Sens >50μg/°C
- Small diameter

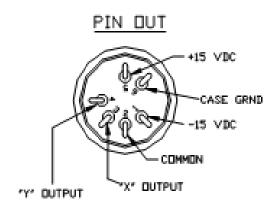
Applications

- Geophysical Measurement
- Earth Movement Monitoring
- Oil & Gas Well Logging
- Dam Monitoring
- · Heavy Construction, Grading
- Ship & Barge Leveling
- Deviation Surveys
- Continuous Casting
- · Weapons Platform Leveling
- Data Logging





Pin Out (Options: C-connector, P-Pin)





LCF-196 LCF-196 Biaxial Series Inclinometer

Input Range, °	±14.5	±30.0	±90.0
Full Range Output (FRO) VDC ±1%1	±5.0	±5.0	±5.0
Non Linearity (%FRO Max.) ²	0.02	0.02	0.10
Scale Factor, Volts/g, Nominal	20.0	10.0	5.0
Scale Factor Temp. Sensitivity (SFTS), PPM /°C Maximum	100	100	100
Natural Frequency, Hz Nominal ³	30.0	30.0	30.0
Bandwidth (-3dB), Hz Nominal	30.00	30.00	30.00
Input Axis Misalignment, ° Maximum	1.00	1.00	1.00
Bias, Volts, Maximum	0.040	0.020	0.020
0° Output Temp Sensitivity, Volts/°C, Maximum	0.001	0.0005	0.0003
Resolution and Threshold		3 μradians	

ELECTRICAL

Input Voltage Range, (VDC) ⁴	±12 to ±19
Input Current, mA, Nominal	15
Output Impedance, Ohms, Nominal	100
Noise, Vrms, Maximum	0.002 0.001 0.001

ENVIRONMENTAL

Operating Temp Range	-40°C to +80°C		
Survival Temp Range	-60°C to +90°C		
Vibration grms	10		
Shock	500g, 0.001 sec		
Seal	MIL-STD 202, Method 112		
Weight	11.0 oz.		

Notes:

- 1- Full Range is defined as "from negative full input angle to positive full input angle."
- 2 Nonlinearity is specified as deviation of output referenced to theoretical sine function value, independent of misalignment.
- 3 Output phase angle = -90°
- 4 Unit Power connections can easily be adapted for operations from single-ended, floating power supplies of 24 to 34 Volts DC.

Custom Capabilities

Available in lower ranges with customization.

Single Axis lower cost until available.

How to Order

LCF-196-14.5 475196-001 LCF-196-30 475196-002 LCF-196-90 475196-003